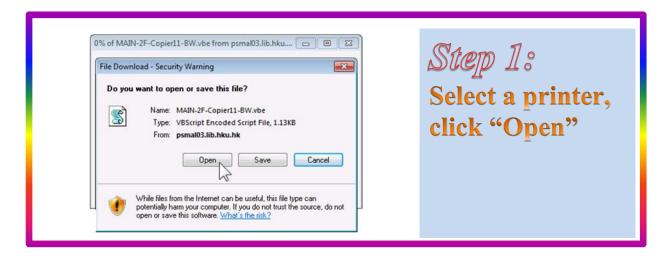
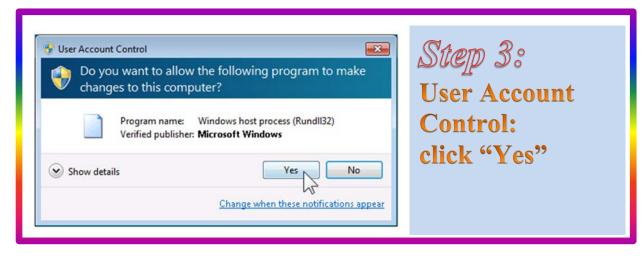
HKUL Wireless Printing Installation Guide

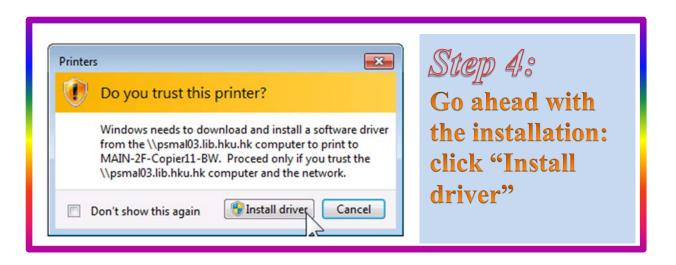
NOTE:

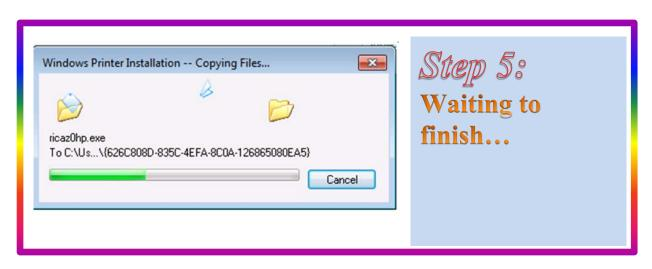
- (1) For HKU Current Staff and Students.
- (2) Administrator user right is required.
- (3) Online installation only.
- (4) You MUST connect to "eduroam" or "HKU" for installation and printing.

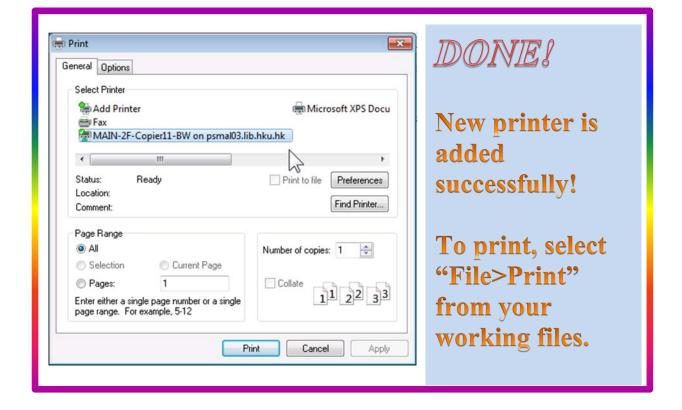






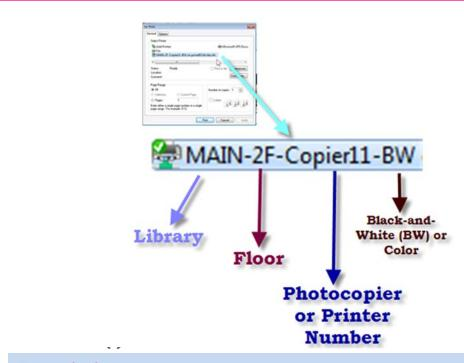






HKUL Wireless Printing

More about printer name



Description:

Library "MAIN" – Main Library

"DEN" - Dental Library

"EDU" – Education Library

"LAW" - Law Library

"MED" – Medical Library

"MUS" - Music Library

Floor "LG1" – LG1/F

"1F" - 1/F

2F'' - 2/F

"L3" – Level 3

"11F" - 11/F

Copier or "Copier" – Multi-functional Photocopier

Printer "Printer" – Printers

BW or COLOR "BW" - Black-and-White

"COLOR" - Color

e.g. "MAIN-2F-Copier11-BW"

= Black-and-white multi-functional photocopier 11 on the 2/F of the Main library