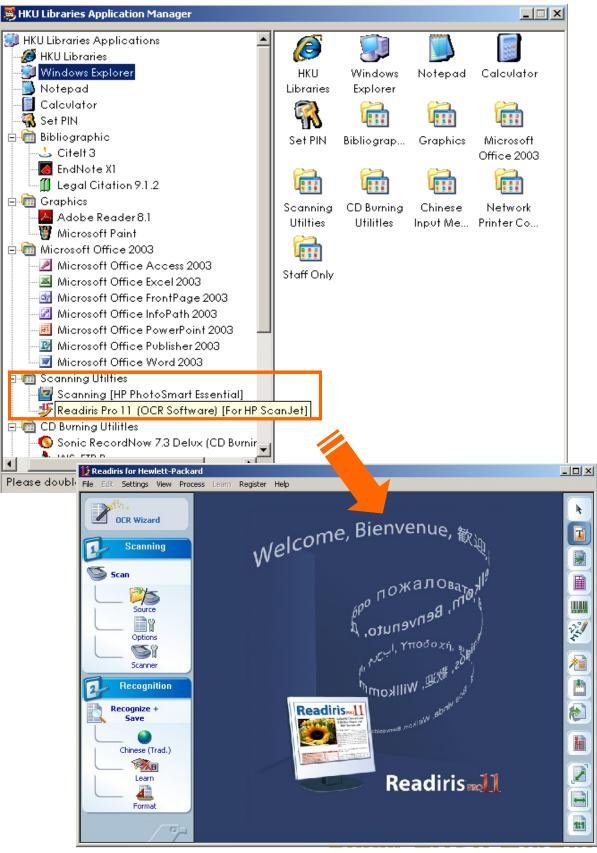
1 How to scan from the automatic document feeder (ADF) of the HP ScanJet 5590?

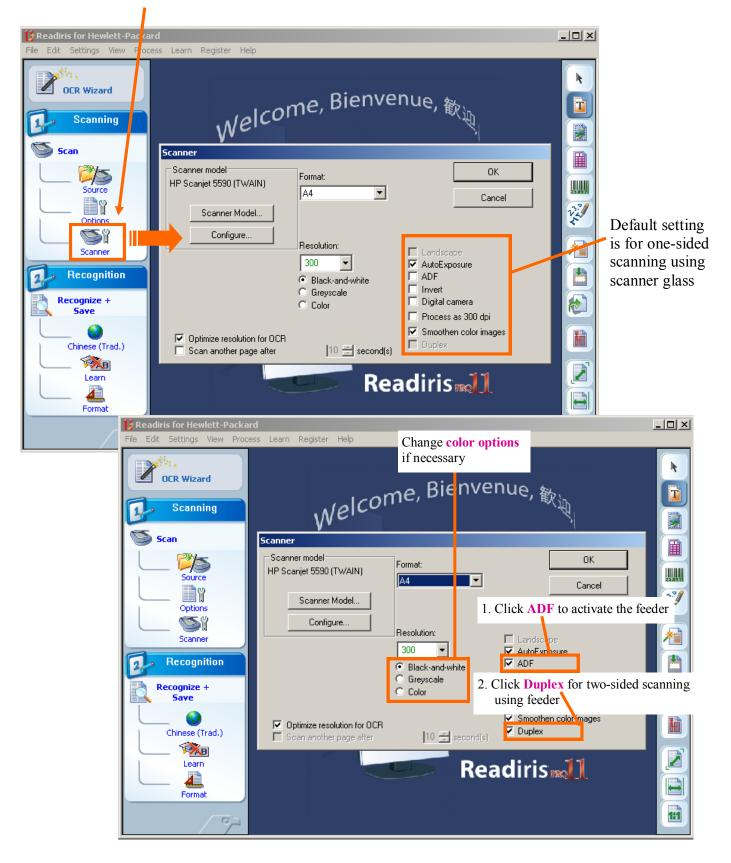
Step 1 Click on Readiris Pro 11 (OCR Software)



1

Step 2 Examine and Change the Configuration of the Scanner

Click on **Scanner** icon to examine the original scanner settings e.g. format, color options, resolution etc.



Step 3 Load document in the ADF

- 1. Place a stack of similarly sized document **face-up** in the document input tray, with the **first page on top**.
- 2. Adjust the paper guides to center the stack.

Note: The ADF works best when the originals meet the following specifications. Otherwise, please scan from the scanner glass.

- For one-sided scanning, you can use legal-size paper: 210 mm by 355.6 mm (8.5 by 14 inches).
- For two-sided scanning, use A4-size or letter-size media. The ADF cannot scan both sides of a document smaller than 127 mm by 127 mm (5 by 5 inches) or larger than 210 mm by 304.8 mm (8.5 by 12 inches).
- Before placing an original in the ADF, check for and remove curls, wrinkles, staples, paperclips, and any other attached material.

* For using the scanner glass, simply place the originals *face-down* on the scanner glass as indicated by the *reference mark*.

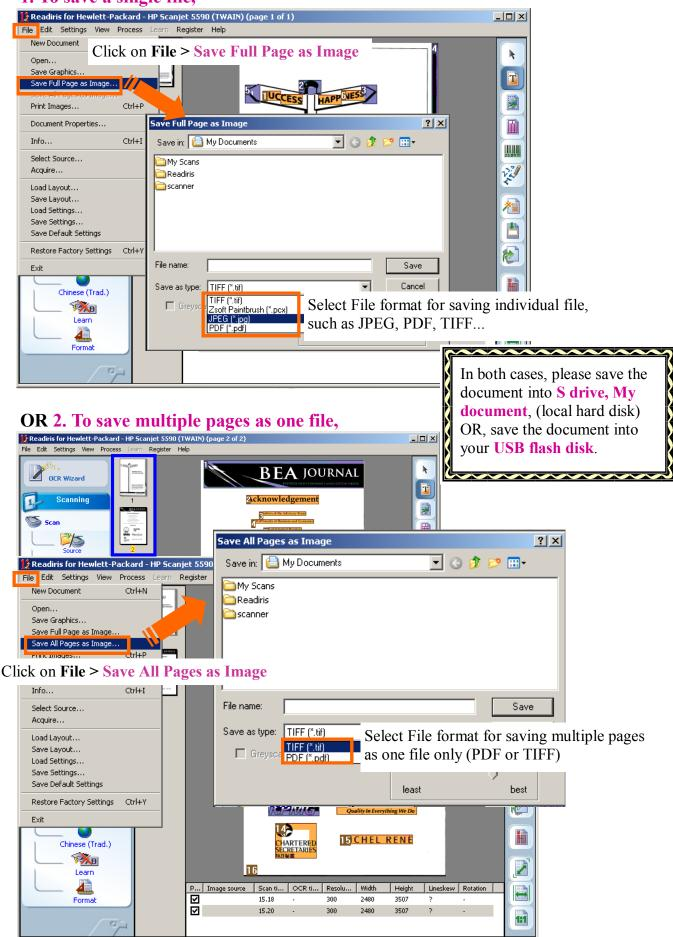
Step 4 Scanning

- 🗆 × Learn Register Help Settings View Process Cancel Scanning? X k **OCR Wizard** Scanning.. T Scanning Cancel бро пожаловата спо Scan m, Benvenuto, 23.89.2 5ource ľ V. Options Sï 精 Scanner ^{هي}لو، Willkom Recognition Recognize + Readiris-11 Save H Chinese (Trad.) AB Ż Learn Readiris 1 Format 111 63

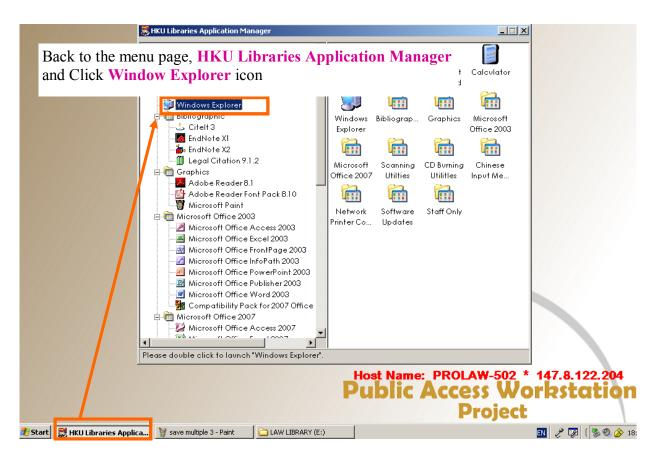
Click on Scan icon to start scanning process

Step 5 Saving document

1. To save a single file,



Step 6 Retrieve the saved file(s)

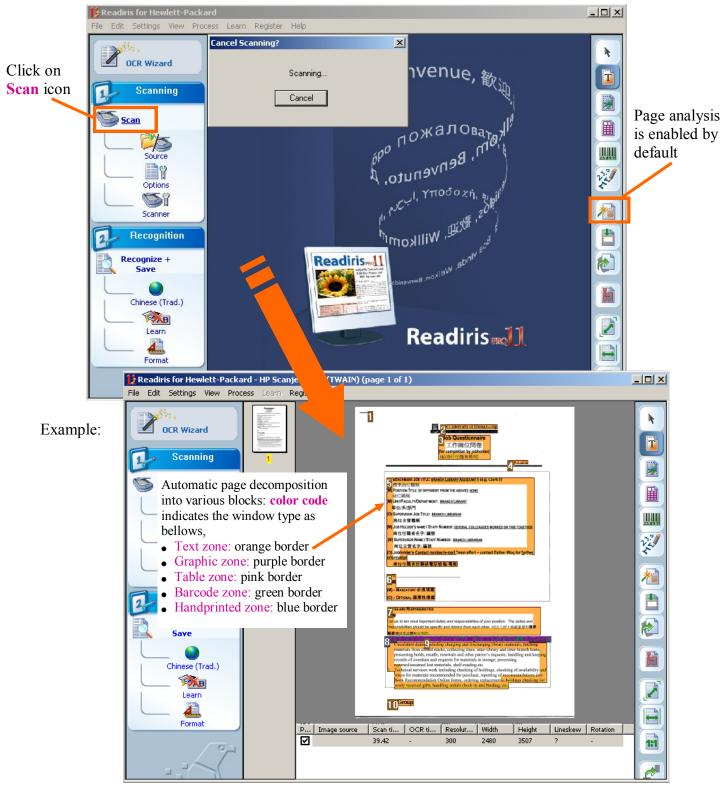


Local Disk (5:)				
File Edit View Favorites Too	ls Help			
$ \bigcirc Back \rightarrow \bigodot $ Select S drive or other removable device, such as your USB flash disk if applicable to retrieve your saved files $ \neg \bigcirc \bigcirc$				
	Name 🔺	Size Type		
File and Folder Tasks 🛛 🛠	🛅 My Scans	File Folder		
 Make a new folder Publish this folder to the Web Share this folder 	Readiris scanner get doc save multiple 1 save multiple 2 save multiple 3	File Folder File Folder 1,958 KB Bitmap Image 1,265 KB Bitmap Image 1,263 KB Bitmap Image 419 KB Bitmap Image		
Other Places 🕆	📐 save single 1	1,272 KB Bitmap Image		
🧕 My Computer	save single 2	421 KB Bitmap Image		
Details ¥				
	•	•		

2 How to OCR a Document?

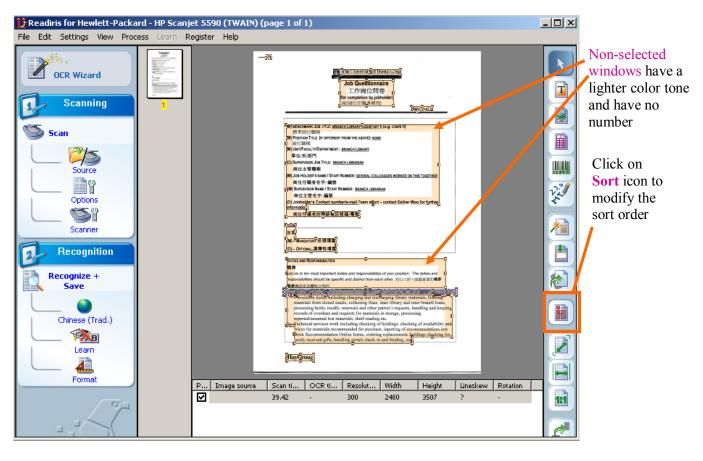
Tips: the OCR wizard guides you through the OCR process comfortably - answer a few simple questions and you'll obtain quick and easy results.
Note: Readiris Pro limits the OCR jobs to 50 pages.

<u>Step 1</u> Scan a Document



OCR Wizard

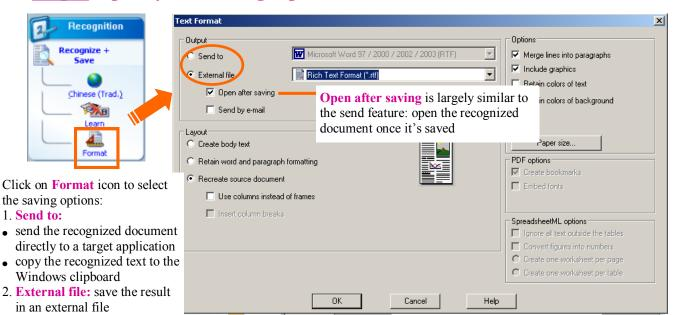
Step 2 Sort and Define Order of the Windows



🚺 Readiris for Hewlett-Pack	ard - HP Scanjet 5590 (TWAIN) (page 1 of 1)	<u>- 🗆 ×</u>
File Edit Settings View Pro	cess Learn R The mouse cursor	
OCR Wizard	becomes a pointing hand when the Sort mode is enabled	
July Scan	Click on the windows	
	you want to include for second and the second and secon	
	The selected windows Wide House's NAME IS THAT NUMBER SECTION COLLEGARES INVESTOR ON THE TOST HE	25 897
	N 空気 服 考 な 半 編 M Sacross Nucl Four Number: <u>NameDrug Nucl E Reader Lakaran</u> and number indication 、	22
Scanner		
Recognition	Wi-Macastorr 6 波道里 Oj-Grook 温滑性意思	
Recognize + Save	We is to ten small responsed dates and responsed times of your youther. The dates and responsed times advantice specific and distinct from each other. Fourth of the state of	\bigotimes
Chinese (Trad.)	* Deviatible video feedinge cherging and discharging harmy materials, foldente materials from closed materials, calicitary fitters, inves-bherg and trans-brenz processing holds, results, renewals and other partor's requests, harding and holds receeded of ventices and requests for materials in strenge, processing reperind summarial test materials, shell-reading etc. and predictal services were thirdler question of holdings, checking of availability and the strength of holds and the strength of holdings.	Ħ
Learn	Vector for materials recommended for purchase, inputing or constantializes and these Recommendation Confine Forms, ending replacements <u>builting deading the</u> perty restant girls, heading greats chead-on and heading, end	
Format	[flar@out]	
- Connac	P Image source Scan ti OCR ti Resolut Width Height Lineskew Rotation Image source 39.42 - 300 2480 3507 ? -	
		2

njet 5590 (TWAIN) (page 1 o _ 🗆 🗵 1 Readiris for Hewlett-Pack He - 13 OCR Wizard T L作崗位問卷 Scanning ≶ Scan Languag 25 23 89 7 Numeric οк V. Chinese (Traditional) -Chinese (Traditional) s; Cancel Corsican Croatian Czech 糩 Scanne Danish Recognition 2 Dutch English Esperanto Estonian Recognize + Save 1 Faroese Fijian Finnish French Frisian 0 ĥ Chinese (Trad.) **X**B Ż Friulian Learn Galiciar Ganda German 41 P... Image source Sc. German (Switzerland) Forma Height Lineskew Rotation Greek Greek-English Greenlandic Haitian Creole 1:1 Hani Hebrew

Step 4 Specify the Saving Options of the OCR result



Step 5 Start the Character Recognition

Click on **Recognize + Save** icon to start OCR process

1. Send to:

Note: you may interrupt at any time by clicking the Stop button (or pressing Escape)

